



R Series (12W)

8" Dual Cone Speaker Assemblies with Transformer, Grille, and Opt'l Volume Control



Quality Features

- Factory assemblies are easy to order & easy to install.
- Assemblies include a dual cone 8" speaker with a wired 25V, 70V or 25/70V transformer, choice of four grilles, and optional volume control for on-site level adjustment.
- Attractive grilles are offered in steel or aluminum with screw or torsion mount installation (as noted).
- Ships wired and ready for efficient installation.
- Companion backboxes and mounting accessories are itemized below with details on page 2 for easy selection.

Description

Driver

Model

805

Size Power

8'

Rating

12W

Lowell's R Series 12W speaker assemblies are an excellent choice for quality general purpose paging and distributed music applications where economy and installed costs are prime considerations. The R Series 12W assemblies are comprised of a factory assembled 8" dual cone driver (Model 805) with a wired 25V, 70V, or dual voltage transformer, four choices of mounted grille, and optional volume control feature with knob style or screwdriver adjustment in the center of the grille.

Speaker / transformer assemblies are manufactured to assure consistent performance with clear intelligibility and wide dispersion. The dual cone Model 805 driver has a power rating of 12 watts RMS and employs a 5 oz. ceramic magnet. The cone is molded of a high fibre content material to provide a smooth, extended frequency response and a clean, natural sound. To facilitate a variety of distributed applications (continued on page 2)

Tvpe

Dual cone


Ceramic

Magnet


5 oz.



12 Watt Dual Cone Speaker Assembly (arrives factory wired with transformer and mounted grille)




WB-8
White steel grille with 4 screws.




White steel grille with no visible screws.

2000Hz -6dB



A8-AW
White aluminum grille with 8 screws.



SG-8 White steel grille with 4 screws.

Driver Speci	fications				
Frequency	Dispersion	Voice Coil	Sensitivity	Depth	Weight
Response		Impedance	1W / 1M	(w/o xfmr)	(w/o xfmr)
55Hz - 12.5kHz <u>+</u> 6dB	120° @	8 Ohms	93dB Avg.	2.688"	1.3 lbs.

98dB Peak

Easy-Order Factory Assemblies									
Model	Model (with volume control knob)	Model (with volume control screw)	Driver Model	Xfmr Model	Xfmr Taps	Grille Model	Backbox* (Order separately, Choplus T-bridge or rails if requ		T-Bridge or Rails (Order separately if required for suspended ceilings - see p.2)
R1805-70	R1805-70K	R1805-70S	805	TLM70 (70V)	4, 2, 1, .5, .25W	WB-8			· · · · · · · · · · · · · · · · · · ·
R1805-25	R1805-25K	R1805-25S	805	TLM25 (25V)	4, 2, 1, .5, .25W	WB-8	CP Series, DX108		.LBS8-CP or SS24 Rails
R1805-72	R1805-72K	R1805-72S	805	TLM72 (70/25V)	4, 2, 1, .5W	WB-8	XCP Series, 8XD4, 8SPSBX LBS8 or LBS8-R1 RF Series (blind mount) None required No Backbox Desired LBS8 or LBS8-R1		
R3805-70	R3805-70K	R3805-70S	805	TLM70 (70V)	4, 2, 1, .5, .25W	A8-AW			
R3805-25 R3805-72	R3805-25K R3805-72K	R3805-25S R3805-72S	805 805	TLM25 (25V) TLM72 (70/25V)	4, 2, 1, .5, .25W 4, 2, 1, .5W	A8-AW A8-AW			
R7805-70 R7805-25	R7805-70K R7805-25K	R7805-70S R7805-25S	805 805	TLM70 (70V) TLM25 (25V)	4, 2, 1, .5, .25W 4. 2. 1525W	SG-8 SG-8	P68 Series		.SS24 Rails
R7805-72	R7805-72K	R7805-72S	805	TLM72 (70/25V)	4, 2, 1, .5, .25W	SG-8	CB84-SG (surface mount)None required		None required
RT1805-70 RT1805-25	RT1805-70K RT1805-25K	RT1805-70S RT1805-25S	805 805	TLM70 (70V) TLM25 (25V)	4, 2, 1, .5, .25W 4, 2, 1, .5, .25W	WB-8T WB-8T	XCP Series RF Series (blind mo		
RT1805-72	RT1805-72K	RT1805-72S	805	TLM72 (70/25V)	4, 2, 1, .5W	WB-8T	\ \ \		

55Hz - 18kHz Nominal

^{*} For applications that do not require backbox protection, a mounting ring may be an alternate accessory. Assemblies with grille model WB-8 or A8-AW will accept mounting ring Model PR8, PR8-1624 or RMP8; grille Model SG-8 will not accept a mounting ring; grille Model WB-8T may be used with mounting ring Model PR8-T, XPR8-T or XPR8-24T. Refer to the Lowell catalog for mounting ring specifications.





Description (continued)

each assembly includes a wired 25V or 70V transformer with .25, .5, 1, 2, and 4 watt taps; or a dual voltage 25/70V transformer with .5, 1, 2, and 4 watt taps.

Architectural grilles are precision-formed in a choice of steel or aluminum with an attractive white finish to assure a clean presentation of the speaker assembly in a variety of decors and environmental applications. Grilles include white mounting screws (Models WB-8, A8-AW, SG-8) or torsion springs (Model WB-8T) for attractive installation.

Volume Control Option for on-the-spot speaker level control is available factory mounted in the center of the grille. Choose knob-adjust style (Models with K suffix) or screwdriver-adjust style (Models with S suffix).

Companion backboxes and accessories for Lowell R Series speakers are itemized on pages 1 and 2 to facilitate installation in a variety of applications. Selection includes recessed protective and acoustic backboxes with companion tile bridge or channel rail options (if required for suspended installation) and a surface mount backbox (see chart below). Companion accessories are ordered separately.

A & E Specifications

The 8 inch speaker assembly shall be Lowell R Series 12W . It shall include an 8" dual cone driver with wired transformer, mounted grille, and optional volume control.

The speaker shall have a 12 watt RMS power rating. It shall employ a 5 oz. ceramic magnet and a molded high fibre cone. Frequency response shall be 55Hz - 12.5kHz +6dB with a sensitivity of 93dB Avg. (98dB Peak) measured 1W/1M.

The transformer shall be a factory wired25V, 70V, or
25/70V unit and shall have primary taps available at
(.25, .5, 1, 2, 4 watts) or (.5, 1, 2, 4 watts). The grille
shall be factory mounted to the speaker and shall be manufac-
ured of (steel, aluminum) and finished in white. Models
vith volume control have a (knob or screw) in the
center of the grille for volume adjustment.
Optional mounting accessories include Lowell backbox Model
·
or mounting ring Model . For suspended

rail (pr.) Model shall be used to transfer the speaker assembly weight to the ceiling's support structure. Each Lowell product is manufactured

to the same exacting standards using precision forming and finishing technology. This ensures that each item will be precisely the same and will provide trouble-free installation and professional appearance.

or channel

Companion Accessories for R Series (order separately)






8XD4 / 8PSBX (shown stacked)

DX108

SS-24



LBS8-CP

into a variety of ceiling types. Please refer to the chart on page 1 to identify the backbox and/or tile bridge combination choices for each speaker assembly (determined by the assembly grille). T-bridges and channel rails are also offered to distribute the speaker assembly weight in suspended ceiling

Lowell offers a wide selection of backboxes for efficient installation of R Series speaker assemblies

ceiling installations, Lowell tile bridge Model

Accessory Backbox* Details for R Series Assemblies

Model	Size	Features	Options (suffix model)
CP84	11.938"Dia. x 4.063"D	Extended lip for sheetrock	-NK (no K.O's)
CP85	11.938"Dia. x 5.063"D	Extended lip for sheetrock	
CP87	11.938"Dia. x 6.687"D	Extended lip for sheetrock + batting	
CP810	11.938"Dia. x 10.063"D	Extended lip for sheetrock + batting	
DX108	15"Dia x 10.125"D	1 cu.ft., extended lip + batting	
RF841	10.063"Dia. x 4.063"D	Retrofit w tension brkt. + torsion	
RF871	10.063"Dia. x 6.688"D	Retrofit w tension brkt. + torsion	
XCP84	10.063"Dia. x 4.063"D	Flat flange for tile ceiling	-NK (no K.O's), -S (straps)
XCP85	10.063"Dia. x 5.063"D	Flat flange for tile ceiling	-S (straps)
XCP87	10.063"Dia. x 6.687"D	Flat flange for tile ceiling + batting	-S (straps)
XCP810	10.063"Dia. x 10.063"D	Flat flange for tile ceiling + batting	-S (straps)
8PSBX	10"Dia. x 4"D	Plastic, stacks for warehousing	
8XD4	10"Dia. x 4"D	Steel, stacks for warehousing	-P (plenum), -S (straps)
P68X	10"Sq. x 4"D	Standard	
P68X-6	10"Sq. x 6"D	Extra depth	
P68X-10	10"Sq. x 10"D	Extra depth	
CB84-SG	11.5"Sq. x 4"D	Surface, White	

Accessory T-Bridge and Channel Rail Details for R Series Assemblies LBS8-CP 23.75"L Round opening for CP Series and DX108 backboxes only LBS8 23.75"L Square opening with screw or Twist n' Lock grille mounting LBS8-R1 23.75"L Round opening with screw or Twist n' Lock grille mounting

^{*} For applications that do not require backbox protection, a mounting ring may be an alternate accessory. Assemblies with grille model WB-8 or A8-AW will accept mounting ring Model PR8, PR8-1624 or RMP8; grille Model SG-8 will not accept a mounting ring; grille Model WB-8T may be used with mounting ring Model PR8-T, XPR8-T or XPR8-24T. Refer to the Lowell catalog for mounting ring specifications.



SS-24

23.75"L Channel rails (pair)